

FORD VAN SOLUTIONS

FOR FORD TRANSIT & 2014 OR NEWER FORD TRANSIT CONNECT VANS





WWW.WEATHERGUARD.COM

weather guard, Designed with the PROFESSIONAL IN MIND

WEATHER GUARD[®] Van Solutions deliver unmatched organization, productivity, and durability, backed by a Limited Lifetime Warranty.



WEATHER GUARD[®] Van Solutions are ready to roll with game changing improvements based on years of research and your input. Completely retooled shelving, improved bulkheads, customizable organizational features, and a host of smart new accessories, designed around the common sense idea that tools and equipment belong on the shelf, not the floor.

TABLE OF CONTENTS



Check out Ford's Commercial Connection program and receive upfit assistance cash from Ford on Weather Guard Interiors and Roof Racks for your new Ford van!

Eligible commercial customers will receive up to \$1,200 on upfits valued at \$1,200 or more, with the purchase or lease of any new E-Series cargo van; up to \$1,000 on upfits valued at \$1,000 or more, with the purchase or lease of any new Transit cargo van; and up to \$350 on upfits valued at \$350 or more, with the purchase or lease of any new Transit Connect cargo van. A local Weather Guard upfitter will complete the installation for you.

Incentives may change without notice. See your local Ford dealer for full program details. Incentive details are different in Canada.

BASE PACKAGES4	I-17
TRANSIT, LOW ROOF, 130" WHEEL BASE	4-5
TRANSIT, LOW ROOF, 148" WHEEL BASE	6-7
TRANSIT, MID ROOF, 130" WHEEL BASE	8-9
TRANSIT, MID ROOF, 148" WHEEL BASE 1	.0-11
TRANSIT, HIGH ROOF, 148" WHEEL BASE 1	2-13
	4-15
TRANSIT CONNECT 1	.6-17
BULKHEADS	.18
ADJUSTABLE SHELVING	.19
SECURE STORAGE	.20
RED ZONE ACCESSORIES	.21
ACCESSORIES 22	2-23
CABINETS	.24
DRAWER UNITS	.25
ROOF RACKS 26	6-27

CUSTOMIZING YOUR VEHICLE 1. Sa Easy As 1-2-3:
1. Choose your make & model 1. Choose your make & model 2. Select a base package 3. Customize & add accessories

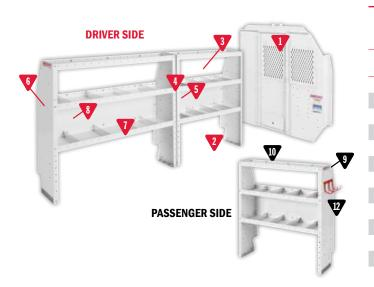
To get started, visit www.wgconfigurator.com

FORD TRANSIT LOW ROOF PACKAGES 130" WHEEL BASE



www.wgconfigurator.com

COMMERCIAL / BASE



Commercial Shelving Package, Full-Size 600-8110R

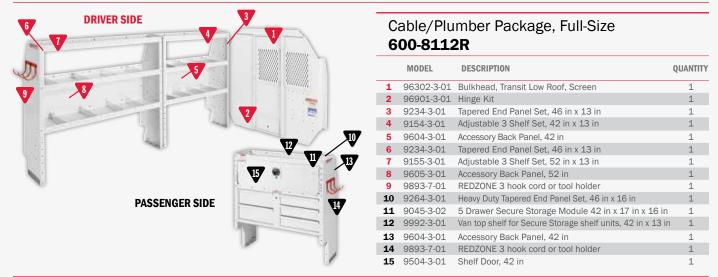
	MODEL	DESCRIPTION	QUANTITY
1	96302-3-01	Bulkhead, Transit Low Roof, Screen	1
2	96901-3-01	Hinge Kit	1
3	9234-3-01	Tapered End Panel Set, 46 in x 13 in	1
4	9154-3-01	Adjustable 3 Shelf Set, 42 in x 13 in	1
5	9604-3-01	Accessory Back Panel, 42 in	1
6	9234-3-01	Tapered End Panel Set, 46 in x 13 in	1
7	9155-3-01	Adjustable 3 Shelf Set, 52 in x 13 in	1
8	9605-3-01	Accessory Back Panel, 52 in	1
9	9234-3-01	Tapered End Panel Set, 46 in x 13 in	1
10	9154-3-01	Adjustable 3 Shelf Set, 42 in x 13 in	1
11	9604-3-01	Accessory Back Panel, 42 in	1
12	9893-7-01	REDZONE 3 hook cord or tool holder	1

GENERAL SERVICE / CONTRACTOR

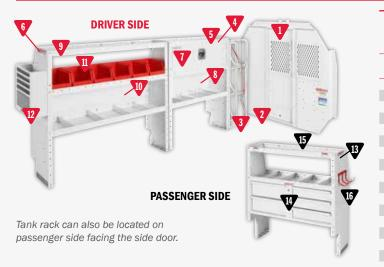


General Service/Contractor Package, Full-Size 600-8111R

	MODEL	DESCRIPTION	QUANTITY
1	96302-3-01	Bulkhead, Transit Low Roof, Screen	1
2	96901-3-01	Hinge Kit	1
3	9234-3-01	Tapered End Panel Set, , 46 in x 13 in	1
4	9154-3-01	Adjustable 3 Shelf Set, 42 in x 13 in	1
5	9604-3-01	Accessory Back Panel, 42 in	1
6	9234-3-01	Tapered End Panel Set, 46 in x 13 in	1
7	9155-3-01	Adjustable 3 Shelf Set, 52 in x 13 in	1
8	9605-3-01	Accessory Back Panel, 52 in	1
9	9859-7-01	REDZONE Medium 6 Bin Set, 13 in	1
10	9892-7-01	REDZONE 2 hook holder (5 in dia)	1
11	9264-3-01	Heavy Duty Tapered End Panel Set, 46 in x 16 in	1
12	9045-3-02	5 Drawer Secure Storage Module 42 in x 17 in x 16 in	1
13	9992-3-01	Van top shelf for Secure Storage shelf units, 42 in x 13 in	1
14	9604-3-01	Accessory Back Panel, 42 in	1
15	9893-7-01	REDZONE 3 hook cord or tool holder	1



HVAC / MECHANICAL



HVAC/Mechanical Package, Full-Size 600-8113R

	MODEL	DESCRIPTION	QUANTITY
1	96302-3-01	Bulkhead, Transit Low Roof, Screen	1
2	96901-3-01	Hinge Kit	1
3	9863-3-01	Refrigerant Tank Rack 2x 30#, 1x 50#	1
4	9234-3-01	Tapered End Panel Set, 46 in x 13 in	1
5	9153-3-01	Adjustable 3 Shelf Set, 36 in x 13 in	1
6	9234-3-01	Tapered End Panel Set, 46 in x 13 in	1
7	9503-3-01	Shelf Door, 36 in	1
8	9603-3-01	Accessory Back Panel, 36 in	1
9	9155-3-01	Adjustable 3 Shelf Set, 52 in x 13 in	1
10	9605-3-01	Accessory Back Panel, 52 in	1
11	9859-7-01	REDZONE Medium 6 Bin Set, 13 in	1
12	9880-3-01	Literature Holder 6 compartment	1
13	9264-3-01	Heavy Duty Tapered End Panel Set, 46 in x 16 in	1
14	9045-3-02	5 Drawer Secure Storage Module 42 in x 17 in x 16 in	1
15	9992-3-01	Van top shelf for Secure Storage shelf units, 42 in x 13 in	1
16	9893-7-01	REDZONE 3 hook cord or tool holder	1

ELECTRICAL



Electrical Package, Full-Size 600-8114R

	MODEL	DESCRIPTION	QUANTITY
1	96302-3-01	Bulkhead, Transit Low Roof, Screen	1
2	96901-3-01	Hinge Kit	1
3	9234-3-01	Tapered End Panel Set, 46 in x 13 in	1
4	9154-3-01	Adjustable 3 Shelf Set, 42 in x 13 in	1
5	9234-3-01	Tapered End Panel Set, 46 in x 13 in	1
6	9504-3-01	Shelf Door, 42 in	1
7	9604-3-01	Accessory Back Panel, 42 in	1
8	9859-7-01	REDZONE Medium 6 Bin Set, 13 in	1
9	9155-3-01	Adjustable 3 Shelf Set, 52 in x 13 in	1
10	9605-3-01	Accessory Back Panel, 52 in	1
11	9858-7-01	REDZONE Small 6 Bin Set, 13 in	1
12	9882-7-01	REDZONE Wire Spool Holder End Mount	1
13	9264-3-01	Heavy Duty Tapered End Panel Set, 46 in x 16 in	1
14	9045-3-02	5 Drawer Secure Storage Module 42 in x 17 in x 16 in	1
15	9992-3-01	Van top shelf for Secure Storage shelf units, 42 in x 13 in	1
16	9504-3-01	Shelf Door, 42 in	1
17	9604-3-01	Accessory Back Panel, 42 in	1
18	9880-3-01	Literature Holder 6 compartment	1
19	9893-7-01	REDZONE 3 hook cord or tool holder	1

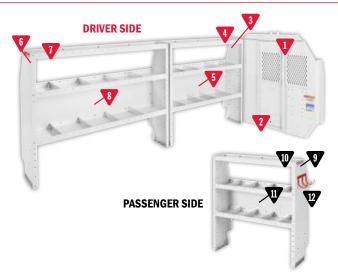


FORD TRANSIT LOW ROOF PACKAGES 148" WHEEL BASE



IT'S EASY, FAST AND FLEXIBLE www.wgconfigurator.com

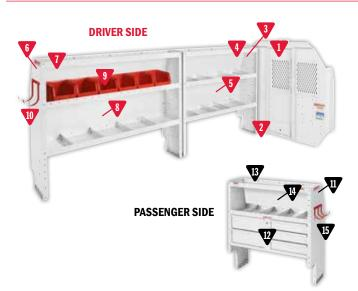
COMMERCIAL / BASE



Commercial Shelving Package, Full-Size, Long WB 600-8110L

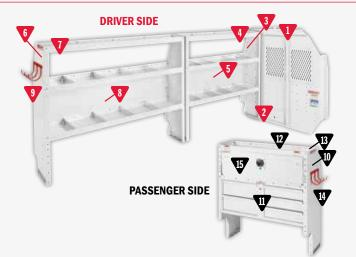
MODEL	DESCRIPTION	QUANTITY
96302-3-01	Bulkhead, Transit Low Roof, Screen	1
96901-3-01	Hinge Kit	1
9234-3-01	Tapered End Panel Set, 46 in x 13 in	1
9155-3-01	Adjustable 3 Shelf Set, 52 in x 13 in	1
9605-3-01	Accessory Back Panel, 52 in	1
9234-3-01	Tapered End Panel Set, 46 in x 13 in	1
9156-3-01	Adjustable 3 Shelf Set, 60 in x 13 in	1
9606-3-01	Accessory Back Panel, 60 in	1
9234-3-01	Tapered End Panel Set, 46 in x 13 in	1
9154-3-01	Adjustable 3 Shelf Set, 42 in x 13 in	1
9604-3-01	Accessory Back Panel, 42 in	1
9893-7-01	REDZONE 3 hook cord or tool holder	1
	96302-3-01 96901-3-01 9234-3-01 9155-3-01 9605-3-01 9234-3-01 9156-3-01 9606-3-01 9234-3-01 9154-3-01 9604-3-01	DescentionDe302-3-01Bulkhead, Transit Low Roof, ScreenDe901-3-01Hinge KitD234-3-01Tapered End Panel Set, 46 in x 13 inD155-3-01Adjustable 3 Shelf Set, 52 in x 13 inDe005-3-01Accessory Back Panel, 52 inD234-3-01Tapered End Panel Set, 46 in x 13 inD156-3-01Adjustable 3 Shelf Set, 60 in x 13 inD156-3-01Adjustable 3 Shelf Set, 60 in x 13 inDe006-3-01Accessory Back Panel, 60 inD234-3-01Tapered End Panel Set, 46 in x 13 inD454-3-01Adjustable 3 Shelf Set, 42 in x 13 inD604-3-01Accessory Back Panel, 42 in

GENERAL SERVICE / CONTRACTOR



General Service/Contractor Package, Full-Size, Long WB 600-8111L


	MODEL	DESCRIPTION	QUANTITY
1	96302-3-01	Bulkhead, Transit Low Roof, Screen	1
2	96901-3-01	Hinge Kit	1
3	9234-3-01	Tapered End Panel Set, 46 in x 13 in	1
4	9155-3-01	Adjustable 3 Shelf Set, 52 in x 13 in	1
5	9605-3-01	Accessory Back Panel, 52 in	1
6	9234-3-01	Tapered End Panel Set, 46 in x 13 in	1
7	9156-3-01	Adjustable 3 Shelf Set, 60 in x 13 in	1
8	9606-3-01	Accessory Back Panel, 60 in	1
9	9859-7-01	REDZONE Medium 6 Bin Set, 13 in	1
10	9892-7-01	REDZONE 2 hook holder (5 in dia)	1
11	9264-3-01	Heavy Duty Tapered End Panel Set, 46 in x 16 in	1
12	9045-3-02	5 Drawer Secure Storage Module 42 in x 17 in x 16 in	1
13	9992-3-01	Van top shelf for Secure Storage shelf units, 42 in x 13 in	1
14	9604-3-01	Accessory Back Panel, 42 in	1
15	9893-7-01	REDZONE 3 hook cord or tool holder	1



Cable/Plumber Package, Full-Size, Long WB 600-8112L

	MODEL	DESCRIPTION	QUANTITY
1	96302-3-01	Bulkhead, Transit Low Roof, Screen	1
2	96901-3-01	Hinge Kit	1
3	9234-3-01	Tapered End Panel Set, 46 in x 13 in	1
4	9155-3-01	Adjustable 3 Shelf Set, 52 in x 13 in	1
5	9605-3-01	Accessory Back Panel, 52 in	1
6	9234-3-01	Tapered End Panel Set, 46 in x 13 in	1
7	9156-3-01	Adjustable 3 Shelf Set, 60 in x 13 in	1
8	9606-3-01	Accessory Back Panel, 60 in	1
9	9893-7-01	REDZONE 3 hook cord or tool holder	1
10	9264-3-01	Heavy Duty Tapered End Panel Set, 46 in x 16 in	1
11	9045-3-02	5 Drawer Secure Storage Module 42 in x 17 in x 16 in	1
12	9992-3-01	Van top shelf for Secure Storage shelf units, 42 in x 13 in	1
13	9604-3-01	Accessory Back Panel, 42 in	1
14	9893-7-01	REDZONE 3 hook cord or tool holder	1
15	9504-3-01	Shelf Door, 42 in	1

HVAC / MECHANICAL



ELECTRICAL



Electrical Package, Full-Size, Long WB 600-8114L

	MODEL	DESCRIPTION	QUANTITY
1	96302-3-01	Bulkhead, Transit Low Roof, Screen	1
2	96901-3-01	Hinge Kit	1
3	9234-3-01	Tapered End Panel Set, 46 in x 13 in	1
4	9155-3-01	Adjustable 3 Shelf Set, 52 in x 13 in	1
5	9505-3-01	Shelf Door, 52 in	1
6	9605-3-01	Accessory Back Panel, 52 in	1
7	9859-7-01	REDZONE Medium 6 Bin Set, 13 in	1
8	9234-3-01	Tapered End Panel Set, 46 in x 13 in	1
9	9156-3-01	Adjustable 3 Shelf Set, 60 in x 13 in	1
10	9606-3-01	Accessory Back Panel, 60 in	1
11	9858-7-01	REDZONE Small 6 Bin Set, 13 in	1
12	9882-7-01	REDZONE Wire Spool Holder End Mount	1
13	9264-3-01	Heavy Duty Tapered End Panel Set, 46 in x 16 in	1
14	9045-3-02	5 Drawer Secure Storage Module 42 in x 17 in x 16 in	1
15	9992-3-01	Van top shelf for Secure Storage shelf units, 42 in x 13 in	1
16	9504-3-01	Shelf Door, 42 in	1
17	9604-3-01	Accessory Back Panel, 42 in	1
18	9880-3-01	Literature Holder 6 compartment	1
19	9893-7-01	REDZONE 3 hook cord or tool holder	1

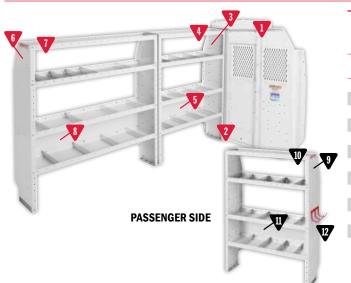


FORD TRANSIT MID ROOF PACKAGES 130" WHEEL BASE



www.wgconfigurator.com


COMMERCIAL / BASE



Commercial Shelving Package, Mid-Roof 600-8210R


MODEL	DESCRIPTION	QUANTITY
96312-3-01	Bulkhead, Transit Mid Roof, Screen	1
96901-3-01	Hinge Kit	1
9236-3-01	Tapered End Panel Set, 60 in x 13 in	1
9074-3-01	Adjustable 4 Shelf Set, 42 in x 13 in	1
9604-3-01	Accessory Back Panel, 42 in	1
9236-3-01	Tapered End Panel Set, 60 in x 13 in	1
9075-3-01	Adjustable 4 Shelf Set, 52 in x 13 in	1
9605-3-01	Accessory Back Panel, 52 in	1
9236-3-01	Tapered End Panel Set, 60 in x 13 in	1
9074-3-01	Adjustable 4 Shelf Set, 42 in x 13 in	1
9604-3-01	Accessory Back Panel, 42 in	1
9893-7-01	REDZONE 3 hook cord or tool holder	1
	96312-3-01 96901-3-01 9236-3-01 9074-3-01 9236-3-01 9236-3-01 9236-3-01 9236-3-01 9236-3-01 9074-3-01 9604-3-01	96312-3-01Bulkhead, Transit Mid Roof, Screen96901-3-01Hinge Kit9236-3-01Tapered End Panel Set, 60 in x 13 in9074-3-01Adjustable 4 Shelf Set, 42 in x 13 in9604-3-01Accessory Back Panel, 42 in9236-3-01Tapered End Panel Set, 60 in x 13 in9075-3-01Adjustable 4 Shelf Set, 52 in x 13 in9605-3-01Accessory Back Panel, 52 in9236-3-01Tapered End Panel Set, 60 in x 13 in9605-3-01Accessory Back Panel, 52 in9236-3-01Tapered End Panel Set, 60 in x 13 in9074-3-01Adjustable 4 Shelf Set, 42 in x 13 in9604-3-01Accessory Back Panel, 42 in

GENERAL SERVICE / CONTRACTOR



DRIVER SIDE	6 DRIVER SIDE 4 1		/ER SIDE		Cable/Plumber Package, Mid-Roof 600-8212R			
				MODEL	DESCRIPTION	QUANTITY		
- Andrews	5	and summer	1	96312-3-01	Bulkhead, Transit Mid Roof, Screen	1		
8		1	2	96901-3-01	Hinge Kit	1		
			3	9236-3-01	Tapered End Panel Set, 60 in x 13 in	1		
9		12 107	4	9074-3-01	Adjustable 4 Shelf Set, 42 in x 13 in	1		
	2		5	9604-3-01	Accessory Back Panel, 42 in	2		
			6	9236-3-01	Tapered End Panel Set, 60 in x 13 in	1		
		and the second second	7	9075-3-01	Adjustable 4 Shelf Set, 52 in x 13 in	1		
			8	9605-3-01	Accessory Back Panel, 52 in	2		
			9	9893-7-01	REDZONE 3 hook cord or tool holder	1		
See		the second se	10	9266-3-01	Heavy Duty Tapered End Panel Set, 62 in x 16 in	1		
N			11	9045-3-02	5 Drawer Secure Storage Module 42 in x 17 in x 16 in	1		
			12	9992-3-01	Van top shelf for Secure Storage shelf units, 42 in x 13 in	1		
	PASSENGER SIDE		13	9164-3-01	Accessory Shelf, 42 in x 16 in	1		
		1	14	9604-3-01	Accessory Back Panel, 42 in	1		
		1	15	9893-7-01	REDZONE 3 hook cord or tool holder	1		
			16	9504-3-01	Shelf Door, 42 in	1		

HVAC / MECHANICAL



ELECTRICAL



Electrical Package, Mid-Roof 600-8214R

	MODEL	DESCRIPTION	QUANTITY
1	96312-3-01	Bulkhead, Transit Mid Roof, Screen	1
2	96901-3-01	Hinge Kit	1
3	9236-3-01	Tapered End Panel Set, 60 in x 13 in	1
4	9074-3-01	Adjustable 4 Shelf Set, 42 in x 13 in	1
5	9504-3-01	Shelf Door, 42 in	1
6	9604-3-01	Accessory Back Panel, 42 in	2
7	9859-7-01	REDZONE Medium 6 Bin Set, 13 in	1
8	9236-3-01	Tapered End Panel Set, 60 in x 13 in	1
9	9075-3-01	Adjustable 4 Shelf Set, 52 in x 13 in	1
10	9605-3-01	Accessory Back Panel, 52 in	2
11	9858-7-01	REDZONE Small 6 Bin Set, 13 in	1
12	9882-7-01	REDZONE Wire Spool Holder End Mount	1
13	9266-3-01	Heavy Duty Tapered End Panel Set, 62 in x 16 in	1
14	9045-3-02	5 Drawer Secure Storage Module 42 in x 17 in x 16 in	1
15	9992-3-01	Van top shelf for Secure Storage shelf units, 42 in x 13 in	1
16	9164-3-01	Accessory Shelf, 42 in x 16 in	1
17	9504-3-01	Shelf Door, 42 in	1
18	9604-3-01	Accessory Back Panel, 42 in	1
19	9880-3-01	Literature Holder 6 compartment	1
20	9893-7-01	REDZONE 3 hook cord or tool holder	1



QUANTITY

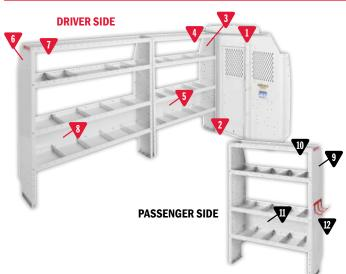
FORD TRANSIT MID ROOF PACKAGES 148" WHEEL BASE



Create a custom solution that fits your needs IT'S EASY, FAST AND FLEXIBLE

www.wgconfigurator.com

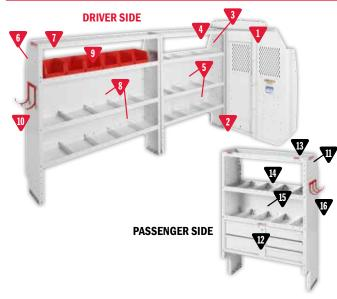
COMMERCIAL / BASE



Commercial Shelving Package, Mid-Roof, Long WB 600-8210L

	MODEL	DESCRIPTION	QUANTITY
1	96312-3-01	Bulkhead, Transit Mid Roof, Screen	1
2	96901-3-01	Hinge Kit	1
3	9236-3-01	Tapered End Panel Set, 60 in x 13 in	1
4	9075-3-01	Adjustable 4 Shelf Set, 52 in x 13 in	1
5	9605-3-01	Accessory Back Panel, 52 in	1
6	9236-3-01	Tapered End Panel Set, 60 in x 13 in	1
7	9076-3-01	Adjustable 4 Shelf Set, 60 in x 13 in	1
8	9606-3-01	Accessory Back Panel, 60 in	1
9	9236-3-01	Tapered End Panel Set, 60 in x 13 in	1
10	9074-3-01	Adjustable 4 Shelf Set, 42 in x 13 in	1
11	9604-3-01	Accessory Back Panel, 42 in	1
12	9893-7-01	REDZONE 3 hook cord or tool holder	1

GENERAL SERVICE / CONTRACTOR




General Service/Contractor Package, Mid-Roof, Long WB 600-8211L

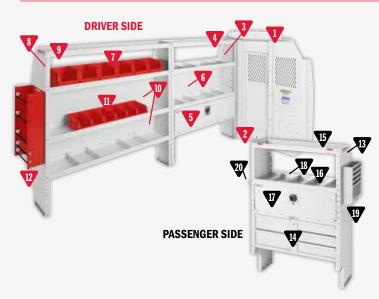
	MODEL	DESCRIPTION	QUANTITY
1	96312-3-01	Bulkhead, Transit Mid Roof, Screen	1
2	96901-3-01	Hinge Kit	1
3	9236-3-01	Tapered End Panel Set, 60 in x 13 in	1
4	9075-3-01	Adjustable 4 Shelf Set, 52 in x 13 in	1
5	9605-3-01	Accessory Back Panel, 52 in	2
6	9236-3-01	Tapered End Panel Set, 60 in x 13 in	1
7	9076-3-01	Adjustable 4 Shelf Set, 60 in x 13 in	1
8	9606-3-01	Accessory Back Panel, 60 in	2
9	9859-7-01	REDZONE Medium 6 Bin Set, 13 in	1
10	9892-7-01	REDZONE 2 hook holder (5 in dia)	1
11	9266-3-01	Heavy Duty Tapered End Panel Set, 62 in x 16 in	1
12	9045-3-02	5 Drawer Secure Storage Module 42 in x 17 in x 16 in	1
13	9992-3-01	Van top shelf for Secure Storage shelf units, 42 in x 13 in	1
14	9164-3-01	Accessory Shelf, 42 in x 16 in	1
15	9604-3-01	Accessory Back Panel, 42 in	1
16	9893-7-01	REDZONE 3 hook cord or tool holder	1

DRIVER SIDE	C	able/Plur	nber Package, Mid-Roof, Long WB	
Terrere and the second s	6	00-8212	L	
57		MODEL	DESCRIPTION	QUANTITY
8	1	96312-3-01	Bulkhead, Transit Mid Roof, Screen	1
	2	96901-3-01	Hinge Kit	1
	3	9236-3-01	Tapered End Panel Set, 60 in x 13 in	1
12	4	9075-3-01	Adjustable 4 Shelf Set, 52 in x 13 in	1
2	0 5	9605-3-01	Accessory Back Panel, 52 in	2
	6	9236-3-01	Tapered End Panel Set, 60 in x 13 in	1
	7	9076-3-01	Adjustable 4 Shelf Set, 60 in x 13 in	1
	8	9606-3-01	Accessory Back Panel, 60 in	2
16 9 15	9	9893-7-01	REDZONE 3 hook cord or tool holder	1
	10	9266-3-01	Heavy Duty Tapered End Panel Set, 62 in x 16 in	1
	11	9045-3-02	5 Drawer Secure Storage Module 42 in x 17 in x 16 in	1
PASSENGER SIDE	12	9992-3-01	Van top shelf for Secure Storage shelf units, 42 in x 13 in	1
- W	13	9164-3-01	Accessory Shelf, 42 in x 16 in	1
	14	9604-3-01	Accessory Back Panel, 42 in	1
	15	9893-7-01	REDZONE 3 hook cord or tool holder	1
/	16	9504-3-01	Shelf Door, 42 in	1

HVAC / MECHANICAL



ELECTRICAL



Electrical Package, Mid-Roof, Long WB 600-8214L

	MODEL	DESCRIPTION	QUANTITY
1	96312-3-01	Bulkhead, Transit Mid Roof, Screen	1
2	96901-3-01	Hinge Kit	1
3	9236-3-01	Tapered End Panel Set, 60 in x 13 in	1
4	9075-3-01	Adjustable 4 Shelf Set, 52 in x 13 in	1
5	9505-3-01	Shelf Door, 52 in	1
6	9605-3-01	Accessory Back Panel, 52 in	2
7	9859-7-01	REDZONE Medium 6 Bin Set, 13 in	1
8	9236-3-01	Tapered End Panel Set, 60 in x 13 in	1
9	9076-3-01	Adjustable 4 Shelf Set, 60 in x 13 in	1
10	9606-3-01	Accessory Back Panel, 60 in	2
11	9858-7-01	REDZONE Small 6 Bin Set, 13 in	1
12	9882-7-01	REDZONE Wire Spool Holder End Mount	1
13	9266-3-01	Heavy Duty Tapered End Panel Set, 62 in x 16 in	1
14	9045-3-02	5 Drawer Secure Storage Module 42 in x 17 in x 16 in	1
15	9992-3-01	Van top shelf for Secure Storage shelf units, 42 in x 13 in	1
16	9164-3-01	Accessory Shelf, 42 in x 16 in	1
17	9504-3-01	Shelf Door, 42 in	1
18	9604-3-01	Accessory Back Panel, 42 in	1
19	9880-3-01	Literature Holder 6 compartment	1
20	9893-7-01	REDZONE 3 hook cord or tool holder	1



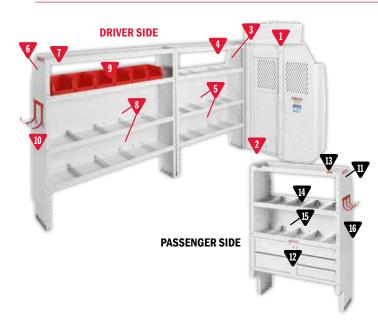
FORD TRANSIT HIGH ROOF PACKAGES 148" WHEEL BASE



COMMERCIAL / BASE




GENERAL SERVICE / CONTRACTOR




General Service/Contractor Package, High-Roof, Long WB 600-8411L

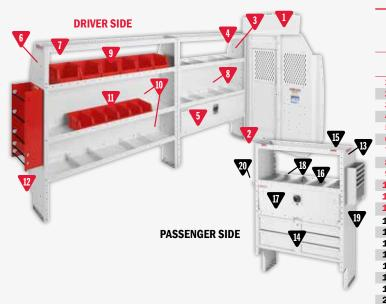
	MODEL	DESCRIPTION	QUANTITY
1	96322-3-01	Bulkhead, Transit High Roof, Screen	1
2	96901-3-01	Hinge Kit	1
3	9236-3-01	Tapered End Panel Set, 60 in x 13 in	1
4	9075-3-01	Adjustable 4 Shelf Set, 52 in x 13 in	1
5	9605-3-01	Accessory Back Panel, 52 in	2
6	9236-3-01	Tapered End Panel Set, 60 in x 13 in	1
7	9076-3-01	Adjustable 4 Shelf Set, 60 in x 13 in	1
8	9606-3-01	Accessory Back Panel, 60 in	2
9	9859-7-01	REDZONE Medium 6 Bin Set, 13 in	1
10	9892-7-01	REDZONE 2 hook holder (5 in dia)	1
11	9266-3-01	Heavy Duty Tapered End Panel Set, 62 in x 16 in	1
12	9045-3-02	5 Drawer Secure Storage Module 42 in x 17 in x 16 in	1
13	9992-3-01	Van top shelf for Secure Storage shelf units, 42 in x 13 in	1
14	9164-3-01	Accessory Shelf, 42 in x 16 in	1
15	9604-3-01	Accessory Back Panel, 42 in	1
16	9893-7-01	REDZONE 3 hook cord or tool holder	1



HVAC / MECHANICAL



ELECTRICAL



Electrical Package, High-Roof, Long WB 600-8414L

	MODEL	DESCRIPTION	QUANTITY
1	96322-3-01	Bulkhead, Transit High Roof, Screen	1
2	96901-3-01	Hinge Kit	1
3	9236-3-01	Tapered End Panel Set, 60 in x 13 in	1
4	9075-3-01	Adjustable 4 Shelf Set, 52 in x 13 in	1
5	9505-3-01	Shelf Door, 52 in	1
6	9236-3-01	Tapered End Panel Set, 60 in x 13 in	1
7	9076-3-01	Adjustable 4 Shelf Set, 60 in x 13 in	1
8	9605-3-01	Accessory Back Panel, 52 in	2
9	9859-7-01	REDZONE Medium 6 Bin Set, 13 in	1
10	9606-3-01	Accessory Back Panel, 60 in	2
11	9858-7-01	REDZONE Small 6 Bin Set, 13 in	1
12	9882-7-01	REDZONE Wire Spool Holder End Mount	1
13	9266-3-01	Heavy Duty Tapered End Panel Set, 62 in x 16 in	1
14	9045-3-02	5 Drawer Secure Storage Module 42 in x 17 in x 16 in	1
15	9992-3-01	Van top shelf for Secure Storage shelf units, 42 in x 13 in	1
16	9164-3-01	Accessory Shelf, 42 in x 16 in	1
17	9504-3-01	Shelf Door, 42 in	1
18	9604-3-01	Accessory Back Panel, 42 in	1
19	9880-3-01	Literature Holder 6 compartment	1
20	9893-7-01	REDZONE 3 hook cord or tool holder	1

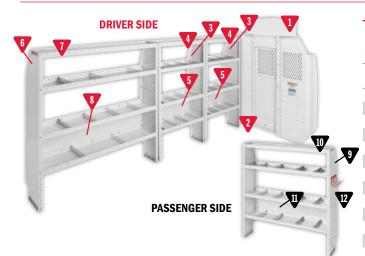


FORD TRANSIT

HIGH ROOF PACKAGES 148" WHEEL BASE, EXTENDED LENGTH



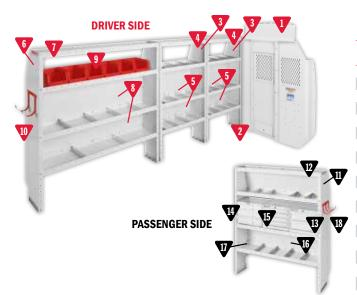
COMMERCIAL / BASE



Commercial Shelving Package, High-Roof, Extended 600-8410X

	MODEL	DESCRIPTION	QUANTITY
1	96322-3-01	Bulkhead, Transit High Roof, Screen	1
2	96901-3-01	Hinge Kit	1
3	9236-3-01	Tapered End Panel Set, 60 in x 13 in	2
4	9073-3-01	Adjustable 4 Shelf Set, 36 in x 13 in	2
5	9603-3-01	Accessory Back Panel, 36 in	2
6	9236-3-01	Tapered End Panel Set, 60 in x 13 in	1
7	9076-3-01	Adjustable 4 Shelf Set, 60 in x 13 in	1
8	9606-3-01	Accessory Back Panel, 60 in	1
9	9236-3-01	Tapered End Panel Set, 60 in x 13 in	1
10	9076-3-01	Adjustable 4 Shelf Set, 60 in x 13 in	1
11	9606-3-01	Accessory Back Panel, 60 in	1
12	9893-7-01	REDZONE 3 hook cord or tool holder	1

GENERAL SERVICE / CONTRACTOR




General Service/Contractor Package, High-Roof, Extended 600-8411X

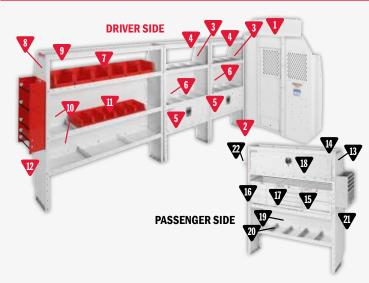
	MODEL	DESCRIPTION	QUANTITY
1	96322-3-01	Bulkhead, Transit High Roof, Screen	1
2	96901-3-01	Hinge Kit	1
3	9236-3-01	Tapered End Panel Set, 60 in x 13 in	2
4	9073-3-01	Adjustable 4 Shelf Set, 36 in x 13 in	2
5	9603-3-01	Accessory Back Panel, 36 in	4
6	9236-3-01	Tapered End Panel Set, 60 in x 13 in	1
7	9076-3-01	Adjustable 4 Shelf Set, 60 in x 13 in	1
8	9606-3-01	Accessory Back Panel, 60 in	2
9	9859-7-01	REDZONE Medium 6 Bin Set, 13 in	1
10	9892-7-01	REDZONE 2 hook holder (5 in dia)	1
11	9236-3-01	Tapered End Panel Set, 60 in x 13 in	1
12	9075-3-01	Adjustable 4 Shelf Set, 52 in x 13 in	1
13	9912-3-02	2 Drawer Cabinet 16 in x 14 in x 12 in	1
14	9909-3-02	Parts Cabinet 9 Bin 16 in x 12 in x 12 in	1
15	9914-3-02	4 Drawer Cabinet 16 in x 14 in x 12 in	1
16	9605-3-01	Accessory Back Panel, 52 in	2
17	9993-3-01	Shelf Accessory Mounting kit, 13 in deep shelf	3
18	9893-7-01	REDZONE 3 hook cord or tool holder	1

6 DRIVER SIDE 4 3 4 3 1		Cable/F 600-84		er Package, High-Roof, Extende	d
57		MODE	L	DESCRIPTION	QUANTITY
		1 96322 2 96901		Bulkhead, Transit High Roof, Screen Hinge Kit	1
		3 9236-3		apered End Panel Set, 60 in x 13 in	2
9		4 9073-3		djustable 4 Shelf Set, 36 in x 13 in	2
		5 9603-3 6 9236-3		accessory Back Panel, 36 in Tapered End Panel Set, 60 in x 13 in	4
	10	7 9076-3		djustable 4 Shelf Set, 60 in x 13 in	1
W *		8 9606-3		accessory Back Panel, 60 in	2
		9 9893-7		REDZONE 3 hook cord or tool holder	1
		LO 9236-3		apered End Panel Set, 60 in x 13 in	1
PASSENGER SIDE 13 12		1 9075-3		Adjustable 4 Shelf Set, 52 in x 13 in	1
I ROOLINGER OIDE		12 9912-3		2 Drawer Cabinet 16 in x 14 in x 12 in	1
		L3 9909-3 L4 9914-3		Parts Cabinet 9 Bin 16 in x 12 in x 12 in	1
		L4 9914-3 L5 9505-3		Drawer Cabinet 16 in x 14 in x 12 in	1
	ALC: NOT THE REAL PROPERTY OF	LS 9505-3 LG 9605-3		Shelf Door, 52 in Accessory Back Panel, 52 in	2
		LO 9805-3 L7 9993-3		Shelf Accessory Mounting kit, 13 in deep shelf	2
		L8 9893-7		REDZONE 3 hook cord or tool holder	1

HVAC / MECHANICAL



ELECTRICAL



Electrical Package, High-Roof, Extended 600-8414X

	MODEL	DESCRIPTION	QUANTITY
1	96322-3-01	Bulkhead, Transit High Roof, Screen	1
2	96901-3-01	Hinge Kit	1
3	9236-3-01	Tapered End Panel Set, 60 in x 13 in	2
4	9073-3-01	Adjustable 4 Shelf Set, 36 in x 13 in	2
5	9503-3-01	Shelf Door, 36 in	2
6	9603-3-01	Accessory Back Panel, 36 in	4
7	9859-7-01	REDZONÉ Medium 6 Bin Set, 13 in	1
8	9236-3-01	Tapered End Panel Set, 60 in x 13 in	1
9	9076-3-01	Adjustable 4 Shelf Set, 60 in x 13 in	1
10	9606-3-01	Accessory Back Panel, 60 in	2
11	9858-7-01	REDZONE Small 6 Bin Set, 13 in	1
12	9882-7-01	REDZONE Wire Spool Holder End Mount	1
13	9236-3-01	Tapered End Panel Set, 60 in x 13 in	1
14	9075-3-01	Adjustable 4 Shelf Set, 52 in x 13 in	1
15	9912-3-02	2 Drawer Cabinet 16 in x 14 in x 12 in	1
16	9909-3-02	Parts Cabinet 9 Bin 16 in x 12 in x 12 in	1
17	9914-3-02	4 Drawer Cabinet 16 in x 14 in x 12 in	1
18	9505-3-01	Shelf Door, 52 in	1
19	9605-3-01	Accessory Back Panel, 52 in	2
20	9993-3-01	Shelf Accessory Mounting kit, 13 in deep shelf	3
21	9880-3-01	Literature Holder 6 compartment	1
22	9893-7-01	REDZONE 3 hook cord or tool holder	1



TRANSIT CONNECT PACKAGES





Create a custom solution that fits your needs IT'S EASY, FAST AND FLEXIBLE

www.wgconfigurator.com

COMMERCIAL SHELVING

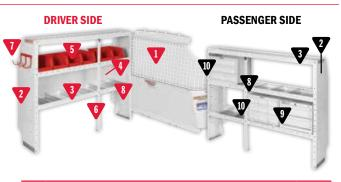
DRIVER S	SIDE	PASSENGER SIDE		ommercial 00-8310 (I Shelving Short or Long Wheel Base)	
2		- san pr		MODEL	DESCRIPTION	QUANTITY
		in a	1	96111-3-02	Bulkhead, 2014 Transit Connect Mesh	1
A CONTRACT			<mark>2</mark> /2	9234-3-01	Tapered End Panel Set (46"H x 13"D)	2
2			<mark>3</mark> /3	9153-3-01	Adjustable 3 Shelf Set 36" x 13"	2
		math	4	9603-3-01	Accessory Back Panel, 36"	4
	the second se	1				

GENERAL SERVICE/short & long wheel base



General Service—Short Wheel Base 600-83115 (Short Wheel Base)

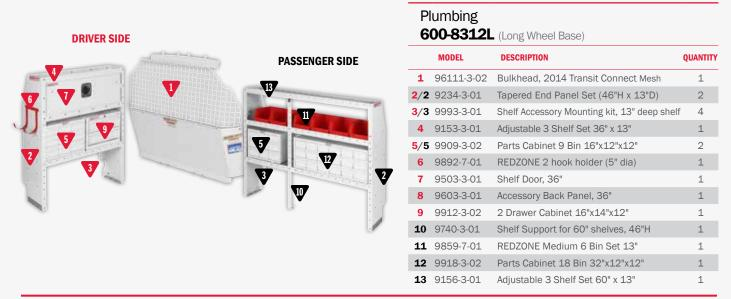
	MODEL	DESCRIPTION	QUANTITY		
1	96111-3-02	Bulkhead, 2014 Transit Connect Mesh	1		
<mark>2</mark> /2	9234-3-01	Tapered End Panel Set (46"H x 13"D)	2		
<mark>3</mark> /3	9153-3-01	Adjustable 3 Shelf Set 36" x 13"	2		
4	9503-3-01	Shelf Door, 36"	1		
5	9893-7-01	REDZONE 3 hook cord or tool holder	1		
6	9603-3-01	Accessory Back Panel, 36"	2		
7	9993-3-01	Shelf Accessory Mounting kit, 13" deep shelf	2		
8	9912-3-02	2 Drawer Cabinet 16"x14"x12"	1		
9	9909-3-02	Parts Cabinet 9 Bin 16"x12"x12"	1		



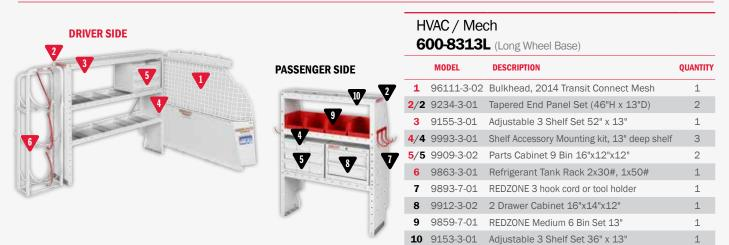
General Service—Long Wheel Base 600-8311L (Long Wheel Base)

	MODEL	DESCRIPTION	QUANTITY
1	96111-3-02	Bulkhead, 2014 Transit Connect Mesh	1
<mark>2</mark> /2	9234-3-01	Tapered End Panel Set (46"H x 13"D)	2
<mark>3</mark> /3	9156-3-01	Adjustable 3 Shelf Set 60" x 13"	2
4	9606-3-01	Accessory Back Panel, 60"	1
5	9859-7-01	REDZONE Medium 6 Bin Set 13"	1
6	9740-3-01	Shelf Support for 60" shelves, 46"H	2
7	9893-7-01	REDZONE 3 hook cord or tool holder	1
8	9993-3-01	Shelf Accessory Mounting kit, 13" deep shelf	3
9	9912-3-02	2 Drawer Cabinet 16"x14"x12"	1
10	9909-3-02	Parts Cabinet 9 Bin 16"x12"x12"	2


PLUMBING



HVAC / MECH



ELECTRICAL CONTRACTOR



PASSENGER SIDE



Electrical Contractor

600-8314L (Long Wheel Base)

	MODEL	DESCRIPTION	QUANTITY
1	96111-3-02	Bulkhead, 2014 Transit Connect Mesh	1
<mark>2</mark> /2	9234-3-01	Tapered End Panel Set (46"H x 13"D)	2
3	9156-3-01	Adjustable 3 Shelf Set 60" x 13"	1
4	9859-7-01	REDZONE Medium 6 Bin Set 13"	1
<mark>5</mark> /5	9893-7-01	REDZONE 3 hook cord or tool holder	2
6	9993-3-01	Shelf Accessory Mounting kit, 13" deep shelf	2
7	9503-3-01	Shelf Door, 36"	1
8	9909-3-02	Parts Cabinet 9 Bin 16"x12"x12"	1
9	9912-3-02	2 Drawer Cabinet 16"x14"x12"	1
10	9153-3-01	Adjustable 3 Shelf Set 36" x 13"	1
11	9603-3-01	Accessory Back Panel, 36"	1

BULKHEADS

Our Low-, Mid-, and High-Roof van bulkheads allow you to separate the driver compartment from the cargo area for maximum protection against shifting loads. Exclusive polycarbonate windows improve visibility and safety. Tighter panel design ensures cabin comfort, both noise and temperature. Several bulkhead accessories are available to keep you organized.



Low Roof Bulkhead for Transit Van					
MODEL	DESCRIPTION	WEIGHT			
96301-3-01	Window Bulkhead, Low Roof, Ford Transit	67 lbs.			
96302-3-01	Screen Bulkhead, Low-Roof, Ford Transit	67 lbs.			
96901-3-01	Swing Door Conversion Kit	3 lbs.			
96903-3-01	Solid Bulkhead Panel Adapter Kit	10 lbs.			



High Roof Bulkhead for Transit Van

MODEL	DESCRIPTION	WEIGHT
96321-3-01	Window Bulkhead, High-Roof, Ford Transit	108 lbs.
96322-3-01	Screen Bulkhead, High-Roof, Ford Transit	108 lbs.
96901-3-01	Swing Door Conversion Kit	3 lbs.
96903-3-01	Solid Bulkhead Panel Adapter Kit	10 lbs.



Mid Roof Bulkhead for Trai

MODEL	DESCRIPTION	WEIGHT
96311-3-01	Window Bulkhead, Mid-Roof, Ford Transit	108 lbs.
96312-3-01	Screen Bulkhead, Mid-Roof, Ford Transit	108 lbs.
96901-3-01	Swing Door Conversion Kit	3 lbs.
96903-3-01	Solid Bulkhead Panel Adapter Kit	10 lbs.



Bulkhead for Transit Connect Van

Window bulkheads offer unobstructed visibility of the cargo area, side door, and rear door. Maximizes comfort in the passenger area. Lightweight mesh bulkheads deliver full driver and cargo protection.

MODEL	DESCRIPTION	WEIGHT
96511-3-02	Transit Connect Window Bulkhead**	40 lbs.
96111-3-02	Transit Connect Mesh Bulkhead**	35 lbs.

**Ford Transit Connect (2010 - 2013 model years) use -01 instead of -02

18 » FORD TRANSIT VAN SOLUTIONS

ADJUSTABLE SHELVING

Heavy Duty shelves are 16" deep and include floor clearance and cargo tie down caps for maximum storage. Space-saving 13" deep adjustable shelving stores more and lasts longer than lightweight 14" deep shelves. End panels and shelf fronts are designed for easy customization. Shelves can be quickly adjusted up or down. Assembly and installation is faster and easier than ever.

17° TAPERED END PANEL CLOSER FIT

for more working space inside the van

FRONT FLOOR CLEARANCE (16" SHELVES ONLY)

for material storage. Fits PACK RAT® Drawer Units.

UNMATCHED DURABILITY

achieved with heavy duty 18 gauge steel construction

FLAT FRONTS

on 13" deep adjustable shelves. Mount doors and accessories at floor level

WEATHER GUARD® EXCLUSIVE!

ADJUSTABLE DIVIDERS

One set of four 16" Standard Dividers or four 13" Narrow Dividers included for each shelf.

END CAPS AVAILABLE (16" SHELVES ONLY) for material storage and load tie-down

EASY TO CUSTOMIZE with pre-punched mounting holes for WEATHER GUARD® accessories and adjustable dividers

DEEP FULLY HEMMED SHELVES sized for tools, equipment, and other materials



Shelf Units: Ships as one each of:

	•							
MODEL	END PANEL KIT	SHELF KIT	HEIGHT	WIDTH	DEPTH	SHELVES	DIVIDERS	WEIGHT
9333-3-02	9233-3-01	9173-3-01	36"	36"	13"	2	8	48 lbs.
9334-3-02	9233-3-01	9174-3-01	36"	42"	13"	2	8	48 lbs.
9336-3-02	9233-3-01	9176-3-01	36"	60"	13"	2	8	70 lbs.
9343-3-02	9264-3-01	9183-3-01	46"	36"	16"	3	12	74 lbs.
9344-3-02	9264-3-01	9184-3-01	46"	42"	16"	3	12	80 lbs.
9345-3-02	9264-3-01	9185-3-01	46"	52"	16"	3	12	85 lbs.
9346-3-02	9264-3-01	9186-3-01	46"	60"	16"	3	12	104 lbs.
9353-3-01	9234-3-01	9153-3-01	46"	36"	13"	3	8	53 lbs.
9354-3-01	9234-3-01	9154-3-01	46"	42"	13"	3	8	57 lbs.
9355-3-01	9234-3-01	9155-3-01	46"	52"	13"	3	8	66 lbs.
9356-3-01	9234-3-01	9156-3-01	46"	60"	13"	3	8	73 lbs.
9363-3-02	9266-3-01	9193-3-01	62"	36"	16"	4	16	92 lbs.
9364-3-02	9266-3-01	9194-3-01	62"	42"	16"	4	16	94 lbs.
9365-3-02	9266-3-01	9195-3-01	62"	52"	16"	4	16	110 lbs.
9366-3-02	9266-3-01	9196-3-01	62"	60"	16"	4	16	136 lbs.
9373-3-01	9236-3-01	9073-3-01	60"	36"	13"	4	12	76 lbs.
9374-3-01	9236-3-01	9074-3-01	60"	42"	13"	4	12	94 lbs.
9375-3-01	9236-3-01	9075-3-01	60"	52"	13"	4	12	110 lbs.
9376-3-01	9236-3-01	9076-3-01	60"	60"	13"	4	12	136 lbs.

SECURE STORAGE

Add extra security and theft-resistance for valuable tools and equipment with WEATHER GUARD[®] Secure Storage shelf units. Multiple door and drawer modules easily assemble into shelving. Our welded steel construction and heavy-duty locking mechanism ensures peace of mind on the job or in the parking lot.



Secure Storage Shell Units (42" wide)					
MODEL	DESCRIPTION	HEIGH	T DIVIDERS	WEIGHT	
Full Size Vans	6				
9380-3-02	With Door Module	46"	8	117 lbs.	
9385-3-02	With 5 Drawer Module	46"	8	148 lbs.	
High Roof Va	ns				
9390-3-02	With Door Module	62"	8	125 lbs.	
9395-3-02	With 5 Drawer Module	62"	8	156 lbs.	
Storage Modu	ule Only (for 42" wide shelf	units)			
9040-3-01	Door Module			47 lbs.	
9045-3-02	5 Drawer Module			78 lbs.	
Secure Storage Service Parts Specify key code 11-20 when orderin					

Occure		Specily key code 11-20 when order
MODEL	DESCRIPTION	WEIGHT
70206-xx	Replacement Lock Kit	117 lbs.
70210-xx	Key Kit	1 lb.
70211-xx	Replacement D Handle Kit	1 lb.



RED ZONE ACCESSORIES

Looking for parts and supplies won't slow you down with new and re-engineered REDZONE van storage accessories. Organizers and holders keep frequently used items in easy reach for maximum productivity. Tool cabinets, parts bin boxes, and locking storage keep small components organized.



POWDER COAT FINISH *provides durability*

EASY TO INSTALL to shelf end panels, bulkheads, and door

CUSTOMIZED ORGANIZATION

for supplies and tools

HEAVY DUTY 18 GAUGE STEEL CONSTRUCTION

makes for tough, long lasting accessories

R	REDZONE Accessories						
	MODEL	DESCRIPTION	HEIGHT	WIDTH	DEPTH	WEIGHT	
1	9874-7-01	Can Organizer	9.8"	12"	4"	3 lbs.	
2	9878-7-01	Cleaning Station	151/2"	13"	7"	10 lbs.	
3	9879-7-01	Tool Organizer	51/2"	15"	4"	3 lbs.	
4	9881-7-01	Caulk Tube Tray	71⁄2"	131/2"	71/2"	5 lbs.	
5	9882-7-01	Wire Spool Holder End Mount	26"	14"	6"	12 lbs.	
NEW! 6	9883-7-01	Large Parts Bin	14"	7"	13"	6 lbs.	
NEW! 7	9884-7-01	Medium Parts Bin	61/2"	7"	13"	4 lbs.	
NEW! 8	9885-7-01	5 Gallon Bucket Holder	61/4"	11 ¹ /4"	111/4"	4 lbs.	
NEW! 9	9886-7-01	30# Refrigerant Tank Holder	103⁄4"	93⁄4"	93⁄4"	5 lbs.	
NEW! 10	9887-7-01	Ladder Holder	4"	11/2"	31⁄2"	10 lbs.	
NEW! 11	9891-7-01	Large Hook (5" Dia)	8"	11/8"	5"	10 lbs.	
NEW! 12	9892-7-01	2 Hook Holder (5" Dia)	8"	9"	5"	29 lbs.	
NEW! 13	9893-7-01	3 Hook Cord Or Tool Holder	51⁄2"	9"	41/2"	39 lbs.	

ACCESSORIES

CAB COMMAND CENTER V

45/16"

SECURE D HANDLE LOCKS single point latching for theft-resistance

SIMPLIFIED INSTALLATION

gets you back on the job quickly

RAISED MOUNTING BASE FOR 7" FLOOR CLEARANCE with tamper resistant Tory® head

with tamper-resistant Torx[®] head mounting bolts

POWER PASS® ELECTRICAL PASS-THRU GROMMET

allows you to charge items within the box


Cab Command Center							
MODEL	HEIGHT	WIDTH	DEPTH	WEIGHT			
9010-3-01	18"	71/2"	20"	30 lbs.			





T,

WEATHER GUARD® EXCLUSIVE!



Floor Mounted Accessories

	MODEL	DESCRIPTION	HEIGHT	WIDTH	DEPTH	WEIGHT
1	9866-3-01	Cable spool holder	421/2"	19¾"	16¼"	37 lbs.
2	9862-3-01	3 - 50 lb. tank holder	451/2"	15½"	8"	31 lbs.
3	9863-3-01	2 - 30 lb., 1 - 50 lb. tank holder	40"	151⁄2"	8"	27 lbs.
4	9864-3-01	4–30 lb. tank holder	481/2"	13"	8"	31 lbs.
5	9860-3-01	Catalog file unit	36"	6"	12"	16 lbs.
6	9885-7-01	5 Gallon Bucket Holder	6¼"	111/4"	111/4"	8 lbs.



Door Trays and Literature Holders

	MODEL	HEIGHT	WIDTH	DEPTH	WEIGHT
1	9871-3-01	21¾"	20¼"	_	19 lbs.
2	9872-3-01	213⁄4"	20¼"	_	18 lbs.
3	9873-3-01	213⁄4"	20¼"	_	19 lbs.
4	9980-3-01	15"	13"	43⁄4"	11 lbs.

ACCESSORIES



Locking Storage & CATV Cabinets

	MODEL	SHELVES	HEIGHT	WIDTH	DEPTH	WEIGHT
1	9020-3-01	N/A	22"	18"	16"	25 lbs.
2	9021-3-01	2*	22"	18"	16"	35 lbs.
3	9029-3-01	N/A	22"	18"	16"	25 lbs.
4	8313-3	N/A	20"	20"	171⁄2"	25 lbs.
5	8316-3	4*	21"	20"	14"	43 lbs.

Retainer Lips

keeps items in place under shelf units

MODEL	HEIGHT	WIDTH	DEPTH	WEIGHT
9703-3-01	4"	36"	2"	1 lb.
9704-3-01	4"	42"	2"	1 lb.
9705-3-01	4"	52"	2"	2 lbs.
9706-3-01	4"	60"	2"	2 lbs.



Bin Sets

sturdy plastic bins sized to fit 16" deep or new 13" deep adjustable van shelving

MODEL	HEIGHT	WIDTH	DEPTH	BINS	WEIGHT
9854-7-01	5"	51⁄2"	14¾"	9	8 lbs.
9855-7-01	7"	81/4"	143⁄4"	6	10 lbs.
9856-7-01	7"	161⁄2"	143⁄4"	3	8 lbs.
9858-7-01	5"	51/2"	107/8"	6	8 lbs.
9859-7-01	7"	7"	107/8"	6	8 lbs.



Shelf Doors with High Security D Handle Lock mount to shelf units or to retainer lips. Single point D-handle lock for added security. Allow seven mounting holes shelf to shelf spacing

MODEL	HEIGHT	WIDTH	WEIGHT
9503-3-01	101/2"	36"	13 lbs.
9504-3-01	101/2"	42"	17 lbs.
9505-3-01	101/2"	52"	21 lbs.
9506-3-01	101/2"	60"	25 lbs.

Light Weight Shelf Back Panels

lightweight, finished appearance

MODEL	HEIGHT	WIDTH	WEIGHT
9603-3-01	131⁄2"	36"	2 lbs.
9604-3-01	13½"	42"	3 lbs.
9605-3-01	13½"	52"	4 lbs.
9606-3-01	131⁄2"	60"	5 lbs.

Extra Shelves Can't find the combination you need? Configure your own shelf system with extra shelves.

MODEL	HEIGHT	WIDTH	DEPTH	WEIGHT
9133-3-01	2"	36"	13"	14 lbs.
9134-3-01	2"	42"	13"	18 lbs.
9135-3-01	2"	52"	13"	22 lbs.
9136-3-01	2"	60"	13"	26 lbs.
9163-3-01	2"	36"	16"	16 lbs.
9164-3-01	2"	42"	16"	20 lbs.
9165-3-01	2"	52"	16"	24 lbs.
9166-3-01	2"	60"	16"	28 lbs.



Van Floor Mats

MODEL	VAN TYPE	WEIGHT
89011	70" x 124" rectangular, must be cut to fit any style vans	55 lbs.
89024	'15 & newer Ford Transit, 130" wheelbase	45 lbs.
89025	'15 & newer Ford Transit, 148" wheelbase	50 lbs.
89026	'15 & newer Ford Transit, 148" extended wheelbase	55 lbs.

Floor mats protect the van floor from normal wear and tear, prevent cargo from shifting, and reduce noise.



CABINETS



Mechanics Grade Tool Cabinets

High quality and durable mechanics grade tool cabinets for your van feature easy-to-grip handles and smooth ball-bearing rollers.

MODEL	DRAWERS	HEIGHT	WIDTH	DEPTH	WEIGHT
9912-3-02	2	12"	16"	137/10"	26 lbs.
9914-3-02	4	12"	16"	137/10"	32 lbs.
9924-3-02	4	24"	16"	137/10"	48 lbs.
9928-3-02	8	24"	16"	137/10"	60 lbs.
9984-3-01	4	24"	18"	14"	53 lbs.
9988-3-01	8	24"	18"	14"	60 lbs.

High quality, durable Drawer Cabinets feature latches for each drawer, smooth ball-bearing rollers, and secure locks that can be keyed alike. Bin Cabinets feature hook and loop fasteners to securely hold bins in place. Innovative mounting rails speed assembly. Attach rails to cabinet and bolt to shelf. Easy to move from shelf to shelf as your needs change. **Order mounting kit separately and specify shelf size when ordering. Mounting kits are not included with cabinets.**



Parts Bin Boxes & Cabinets

	MODEL	BINS	HEIGHT	WIDTH	DEPTH	WEIGHT	
1	9906-3-02	6	41⁄2"	321/2"	113⁄4"	18 lbs.	
2	9909-3-02	9	12"	17"	113/4"	28 lbs.	
3	9918-3-02	18	12"	321/2"	113⁄4"	54 lbs.	
4	9950-7-02*	N/A	123/5"	20³/10"	14²/5"	4 lbs.	
5	9951-9-01	N/A	3"	181/2"	13"	3 lbs.	
Special Order Cabinets (Call for availability. Longer lead time required.)							
6	8908-3	8	81⁄2"	22"	113⁄4"	24 lbs.	
7	8931-3*	-	153⁄4"	213⁄4"	123⁄4"	28 lbs.	

*Parts cases not included



Mounting Brackets & Divider Kits

MODEL	DESCRIPTION	WEIGHT
9993-3-01	Mounting bracket kit for 13" shelves	1 lb.
9996-3-01	Mounting bracket kit for 16" shelves	1 lb.
9822-3-01	Divider kit for narrow drawers, (optional)	2 lbs.
9824-3-01	Divider kit for deep drawers, (optional)	2 lbs.

Drawer and Bin Cabinets work with space-saving 13" deep shelving or Heavy Duty 16" shelving. **Order mounting kit separately.**

DRAWER UNITS



PACK RAT® Drawer Units

MODEL	HEIGHT	WIDTH	COMPARTMENTS	DIVIDERS	WEIGHT		
STEEL DRAWER UNITS							
301-3	121/2"	30"	3	12	169 lbs.		
303-3	121/2"	39¾"	4	12	217 lbs.		
304-3	9"	30"	2	6	220 lbs.		
305-3	9"	101/4"	1	6	106 lbs.		
306-3	9"	20"	2	12	179 lbs.		
307-3	9"	30"	3	18	247 lbs.		
308-3	9"	39¾"	4	24	322 lbs.		
308-5	9"	39¾"	4	24	322 lbs.		
312-3	9"	30"	3	12	151 lbs.		
334-3	121/2"	30"	2	6	245 lbs.		
335-3	121/2"	101/4"	1	6	130 lbs.		
336-3	121/2"	20"	2	12	210 lbs.		
337-3	121/2"	30"	3	18	294 lbs.		
338-3	121/2"	39¾"	4	24	383 lbs.		
338-5	12 ¹ / ₂ "	393⁄4"	4	24	383 lbs.		
ALUMINUN	1 DRAWE	R UNITS					
310-3-01	141⁄2"	113⁄4"	1	0	56 lbs.		



- Lightweight Aluminum Drawers carry up to 75 lbs. each
- Units Can be stacked as needed for additional storage
- Roller mounted drawers glide open to full extension
- Adjustable drawer dividers offer greater flexibility
- Anti-Skid Strips provide traction for wet and muddy boots

ITEMIZER[®] Drawer Units

MODEL	DRAWERS	HEIGHT	WIDTH	DEPTH	WEIGHT
314-3	1	6¾"	121/4"	49"	26 lbs.
316-3	2 Lateral	63⁄4"	24"	49"	55 lbs.
317-3	3 Lateral	6¾"	36"	49"	85 lbs.
318-3	4 Lateral	63⁄4"	48"	49"	110 lbs.
326-3	2 Stacked	121/4"	121/4"	49"	48 lbs.
327-3	3 Stacked	173⁄4"	121/4"	49"	71 lbs.
328-3	4 Stacked	231/2"	121/4"	49"	92 lbs.

These storage solutions conveniently increase your storage space by placing small equipment at your fingertips without the need to crawl inside the van. Drawer dividers provide an extensive array of organizing options.



EZGlide^{2™} DROP-DOWN LADDER RACK</sup>

EASIEST TO OPERATE

50% less effort to operate than competitor drop-down ladder racks, reducing strain on the operator

LIGHTEST WEIGHT

Drop-down ladder rack available

- Maximize fuel economy
- Maximize carrying capacity

MOST VERSATILE

- Up to 40' extension ladders
- 3' 12' stepladders
- Conduit carriers



STEP CHOOSE A MOUNTING KIT



Mounting KitsMODELDETAILS2102-0-01Mounting Channel Kit for Ford Transit15 lbs.2085-0-01Compact Mounting Channel Kit for
Ford Transit Connect15 lbs.



OPTIONAL

SELECT A DROP-DOWN LADDER RACK ASSEMBLY (Single-Side Only with Crossmembers)



Drop-Down Ladder Rack Assemblies Fits 20' - 40' Extension, 10' - 12' Step and 6' - 10' Podium. For shorter ladders order 70513 drive tube. Drop-down can mount on driver or passenger side.

MODEL	DETAILS	WEIGHT
2291-3-01	Extended Drop-Down for Mid-Roof/High-Roof Vans (Includes Two 70" Cross Members & 89" Center Tube)	77 lbs.
2271-3-01	Fixed Drop-Down for Low-Roof Transit and E-series vans (Includes Two 70" Cross Members & 89" Center Tube)	77 lbs.
2261-3-01	Fixed Drop-Down for Compact Vans (Includes Two 60" Cross Members & 70" Center Tube)	83 lbs.

MAKE IT A DUAL DROP-DOWN LADDER RACK



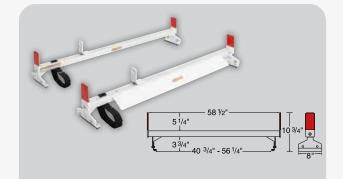
Dual Drop-Down Ladder Rack Assemblies

Long ladder kits fit 20' - 40' Extension, 10' - 12' Step and 6' - 10' Podium. Short ladder kits include center cross member to carry shorter ladders on opposite side.

MODEL	DETAILS	WEIGHT
2295-3-01	Extended Drop-Down Long Ladder Kit for Mid-Roof/ High-Roof Vans (Includes 89" Center Tube)	48 lbs.
2297-3-01	Extended Drop-Down Short Ladder Kitfor Mid-Roof/High-Roof Vans (Includes 70" Cross Member & 36" Center Tube)	55 lbs.
2275-3-01	Fixed Drop-Down Long Ladder Kit for Full Size Vans (Includes 89" Center Tube)	51 lbs.
2277-3-01	Fixed Drop-Down Short Ladder Kit for Full Size Vans (In- cludes 70" Cross Member & 36" Center Tube)	57 lbs.
2265-3-01	Fixed Drop-Down Long Ladder Kit for Compact Vans (Includes 70" Center Tube)	58 lbs.
2267-3-01	Fixed Drop-Down Short Ladder Kit for Compact Vans (Includes 60" Cross Member & 36" Center Tube)	61 lbs.

26 » FORD TRANSIT VAN SOLUTIONS

FOR TRANSIT AND TRANSIT CONNECT



Powder Coated Aluminum Rack for Flat Roof Vans

MODEL	DETAILS	WEIGHT
218-31	2 Cross Member Rack	25 lbs.
222-3 ¹	Accessory Cross Member	13 lbs.

1. 2085-0-01 Mounting Kit required for Transit Connect. 2102-0-01 Mounting Kit required for Low-, Mid-, or High-roof Transit van.



Quick C		
MODEL	DETAILS	WEIGHT
223-3-01 ¹	Single clamp on the curb side only	41 lbs.
224-3-01 ¹	Dual clamp on the street and curb side	46 lbs.
225-3	Accessory Cross-Member fits Models 223-3-01, 224-3-01	16 lbs.

2085-0-01 Mounting Kit required for Transit Connect.
 2102-0-01 Mounting Kit required for Low-roof Transit vans.
 Quick Clamp racks are not recommended for Mid- and High-roof vans.

SLIDING LADDER RACK

Our Sliding Ladder Rack provides quick and easy ladder storage inside your van. Rugged and durable, this rack fits 8-foot step, extension, or multi-position ladders and can be mounted to the roof.

UNIVERSAL Mounting bracket

ROOF Mounting Bracket

adjusts to different vehicles is provided for horizontal installation

SAFETY CABLE secures ladder in place

accommodates different

types of ladders

secures ladder in place prevents cords from tangling ADJUSTABLE CRADLE 3-PIFCF RAIL ASSFMBI

3-PIECE RAIL ASSEMBLY accepts up to an 8' ladder

TENSION CORD GUIDE

All-Purpose Ladder RacksMODELDETAILSWEIGHT250Sliding Ladder Rack27 lbs.





CONDUIT CARRIERS

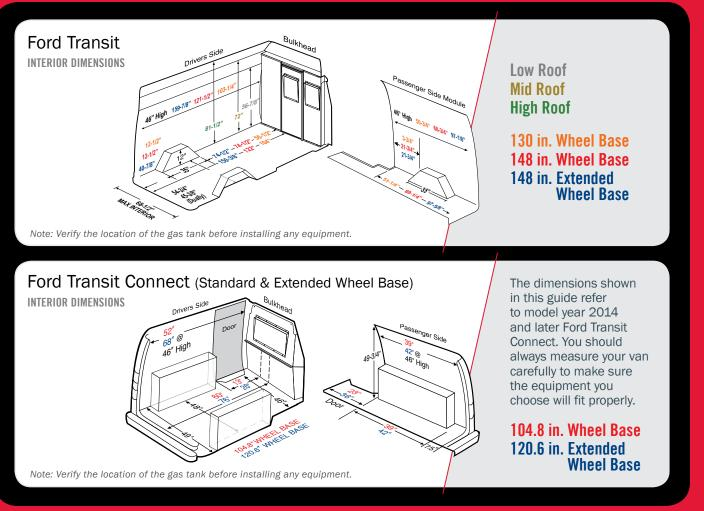


Aluminum Conduit Carrier

MODEL	DETAILS	LENGTH	WIDTH	HEIGHT	WEIGHT
237	Conduit Carrier	1211/2"	11"	6"	40 lbs.
238	Extension	6"	11"	6"	4 lbs.
239	Conduit Carrier M	(it			4 lbs.



[weather guard。]





LIMITED LIFETIME WARRANTY

Knaack LLC (the Manufacturer) warrants to the original purchaser, only, that WEATHER GUARD® van products (the "WEATHER GUARD Product") will be free from defects in material and workmanship from the date of purchase and continuing for the expected lifetime of the WEATHER GUARD Product. Please call our customer service department toll free at 1.800.456.7865 with any questions or comments.

DO NOT use these products for storing or transporting flammables, explosives, hazardous materials or waste, such as gasoline, solvents, gun powder, dynamite, gases or any tanks, torches or gas powered equipment. These products are intended and safe for storing and transporting small tools and other non-combustible, non-flammable materials. Any modification made to, or unintended use of, these products may create a dangerous condition causing death, serious bodily injury or property damage.

NOTICE

Any modification or unintended use of these products shall immediately void all manufacturers warranties. Manufacturer disclaims all liability for injuries to persons or property resulting from any modification to, or unintended use of these products.

Ford Transit Connect, Nissan NV, Mercedes Sprinter, and Dodge RAM CV are registered trademarks of their respective owners.

For information on the WEATHER GUARD° Van Solutions Limited Lifetime Warranty, visit www.weatherguard.com To order more WEATHER GUARD° Van Solutions OEM brochures, please call us at 800.456.7865



©2015 Knaack, LLC. All rights reserved. Ford Transit is a registered trademark of Ford Motor Company.

CONTACT YOUR LOCAL DISTRIBUTOR/UPFITTER